

# **408**<sup>TM</sup>

November 2005

### PRODUCT DESCRIPTION

LOCTITE <sup>®</sup>	408™	provides	the	following	product		
characteristi	CS:						
Technology		Cyanoac	Cyanoacrylate				
Chemical Type		Alkoxyet	Alkoxyethyl cyanoacrylate				
		Transpar yellow lic		colorless	to pale		
Components		One part	One part - requires no mixing				
Viscosity		Very low	Very low				
Cure		Humidity	Humidity				
Application		Bonding	Bonding				
Key Substrates		Metals, F	Metals, Plastics and Elastomers				

LOCTITE<sup>®</sup> 408<sup>™</sup> has low odor and low blooming properties and is particularly suitable for applications where vapor control is difficult.

### TYPICAL PROPERTIES OF UNCURED MATERIAL

Specific Gravity @ 25 °C	1.1
Flash Point - See MSDS	
Viscosity, Cone & Plate, mPa·s (cP):	
Temperature: 25 °C, Shear Rate: 3,000 s <sup>-1</sup>	3 to 10 <sup>LMS</sup>
Viscosity, Brookfield - LVF, 25 °C, mPa·s (cP):	
Spindle 1, speed 60 rpm	4 to 10
Viscosity, Brookfield - LVF, 25 °C, mPa s (cP):	

### **TYPICAL CURING PERFORMANCE**

Under normal conditions, the atmospheric moisture initiates the curing process. Although full functional strength is developed in a relatively short time, curing continues for at least 24 hours before full chemical/solvent resistance is developed.

#### Cure Speed vs. Substrate

The rate of cure will depend on the substrate used. The table below shows the fixture time achieved on different materials at 22 °C / 50 % relative humidity. This is defined as the time to develop a shear strength of 0.1 N/mm<sup>2</sup>.

Fixture Time, ISO 4587, seconds:

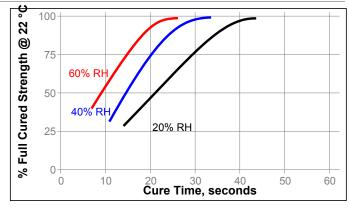
Steel (degreased)	30 to 70
Aluminum	5 to 20
Zinc dichromate	60 to 180
Neoprene	<5
Rubber, nitrile	<5
ABS	20 to 60
PVC	20 to 50
Polycarbonate	20 to 60
Phenolic	30 to 60

#### Cure Speed vs. Bond Gap

The rate of cure will depend on the bondline gap. Thin bond lines result in high cure speeds, increasing the bond gap will decrease the rate of cure.

#### Cure Speed vs. Humidity

The rate of cure will depend on the ambient relative humidity. The following graph shows the tensile strength developed with time on Buna N rubber at different levels of humidity.



### Cure Speed vs. Activator

Where cure speed is unacceptably long due to large gaps, applying activator to the surface will improve cure speed. However, this can reduce ultimate strength of the bond and therefore testing is recommended to confirm effect.

### TYPICAL PROPERTIES OF CURED MATERIAL

Cured for 24 hours @ 22 °C	
Physical Properties:	
Coefficient of Thermal Expansion, ASTM D 696, K <sup>-1</sup>	80×10 <sup>-6</sup>
Coefficient of Thermal Conductivity, ASTM C177, W/(m·K)	0.1
Glass Transition Temperature, ISO 11359-2, °C	150
Electrical Properties:	
Surface Resistivity, IEC 60093, Ω 1	0×10 <sup>15</sup>
Volume Resistivity, IEC 60093, Ω·cm 1	0×10 <sup>15</sup>
Dielectric Breakdown Strength, IEC 60243-1, kV/mm 2	5
Dielectric Constant / Dissipation Factor, IEC 60250:	

2.65 / <0.02
2.75 / <0.02
2.75 / <0.02
2

#### TYPICAL PERFORMANCE OF CURED MATERIAL **Adhesive Properties**

Cured for 10 seconds @ 22 °C Tensile Strength, ISO 6922: Buna-N	N/mm² (psi)	≥4.5 <sup>LMS</sup> (≥655)
Cured for 24 hours @ 22 °C		
Lap Shear Strength, ISO 4587:		
Steel (grit blasted)		14 to 22
	(psi)	( )
Aluminum (etched)		9 to 15
	(psi)	(1,305 to 2,175)
Zinc dichromate	N/mm²	4 to 10
	(psi)	(580 to 1,450)
ABS	N/mm²	6 to 20
	(psi)	(870 to 2,900)
PVC	N/mm <sup>2</sup>	2 to 8
	(psi)	(290 to 1,160)



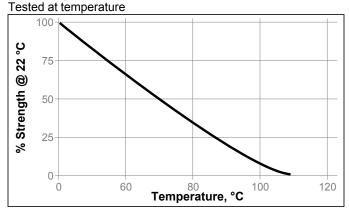


Polycarbonate	N/mm² (psi)	3 to 10 (435 to 1,450)
Phenolic	. ,	5 to 15 (725 to 2,175)
Neoprene	N/mm² (psi)	5 to 15 (725 to 2,175)
Nitrile	N/mm² (psi)	5 to 15 (725 to 2,175)
Tensile Strength, ISO 6922:		. ,
Steel (grit blasted)	N/mm² (psi)	10 to 25 (1,450 to 3,625)
Buna-N	N/mm² (psi)	5 to 15 (725 to 2,175)

### TYPICAL ENVIRONMENTAL RESISTANCE

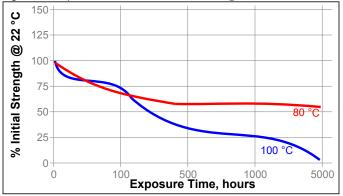
```
Cured for 1 week @ 22 °C
Lap Shear Strength, ISO 4587:
Mild steel (arit blasted)
```

### Hot Strength



**Heat Aging** 





## Chemical/Solvent Resistance

Aged under conditions indicated and tested @ 22 °C.

	% of initial strength			
Environment	°C	100 h	500 h	1000 h
Motor oil	40	75	75	65
Gasoline	22	100	90	75
Isopropanol	22	90	90	90
Industrial methylated spirits	22	90	90	90
1,1,1 Trichloroethane	22	100	100	100
Freon TA	22	100	100	100
Heat/humidity 95% RH	40	20	0	0

### GENERAL INFORMATION

This product is not recommended for use in pure oxygen and/or oxygen rich systems and should not be selected as a sealant for chlorine or other strong oxidizing materials.

For safe handling information on this product, consult the Material Safety Data Sheet (MSDS).

### Directions for use

- 1. For best performance bond surfaces should be clean and free from grease.
- 2. This product performs best in thin bond gaps (0.05 mm).
- 3. Excess adhesive can be dissolved with Loctite cleanup solvents, nitromethane or acetone.

### Loctite Material Specification<sup>LMS</sup>

LMS dated May 06, 2004. Test reports for each batch are available for the indicated properties. LMS test reports include selected QC test parameters considered appropriate to specifications for customer use. Additionally, comprehensive controls are in place to assure product quality and consistency. Special customer specification requirements may be coordinated through Henkel Quality.

### Storage

Store product in the unopened container in a dry location. Storage information may be indicated on the product container labeling.

**Optimal Storage: 2 °C to 8 °C. Storage below 2 °C or greater than 8 °C can adversely affect product properties.** Material removed from containers may be contaminated during use. Do not return product to the original container. Henkel Corporation cannot assume responsibility for product which has been contaminated or stored under conditions other than those previously indicated. If additional information is required, please contact your local Technical Service Center or Customer Service Representative.

### Conversions

 $(^{\circ}C x 1.8) + 32 = ^{\circ}F$ kV/mm x 25.4 = V/mil mm / 25.4 = inches  $\mu$ m / 25.4 = mil N x 0.225 = lb N/mm x 5.71 = lb/in N/mm<sup>2</sup> x 145 = psi MPa x 145 = psi N·m x 8.851 = lb·in N·m x 0.738 = lb·ft N·mm x 0.142 = oz·in mPa·s = cP

### Note

The data contained herein are furnished for information only and are believed to be reliable. We cannot assume responsibility for the results obtained by others over whose methods we have no control. It is the user's responsibility to determine suitability for the user's purpose of any production methods mentioned herein and to adopt such precautions as may be advisable for the protection of property and of persons against any hazards that may be involved in the handling and use thereof. In light of the foregoing, Henkel Corporation specifically disclaims all warranties expressed or implied, including warranties of merchantability or fitness for a particular purpose, arising from sale or use of Henkel Corporation's products. Henkel Corporation specifically disclaims any liability for consequential or incidental damages of any kind, including lost profits. The discussion herein of various processes or compositions is not to be interpreted as representation that they are free from domination of patents owned by others or as a license under any Henkel Corporation patents that may cover such processes or compositions. We recommend that each prospective user test his proposed application before repetitive use, using this data as a guide. This product may be covered by one or more United States or foreign patents or patent applications.

### Trademark usage

Except as otherwise noted, all trademarks in this document are trademarks of Henkel Corporation in the U.S. and elsewhere. <sup>®</sup> denotes a trademark registered in the U.S. Patent and Trademark Office.

Reference 1.1